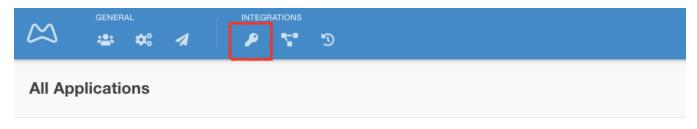
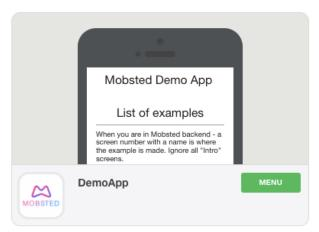
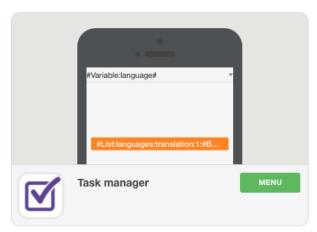
API Key

Most of the API Methods would not work without API Keys set up. API Keys are used to store and use authorization data. To create one perform the following steps:

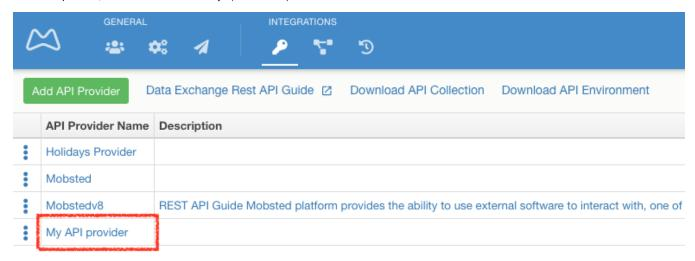
Go to the API Providers (RED MARK) section on the Top Menu of Mobsted platform







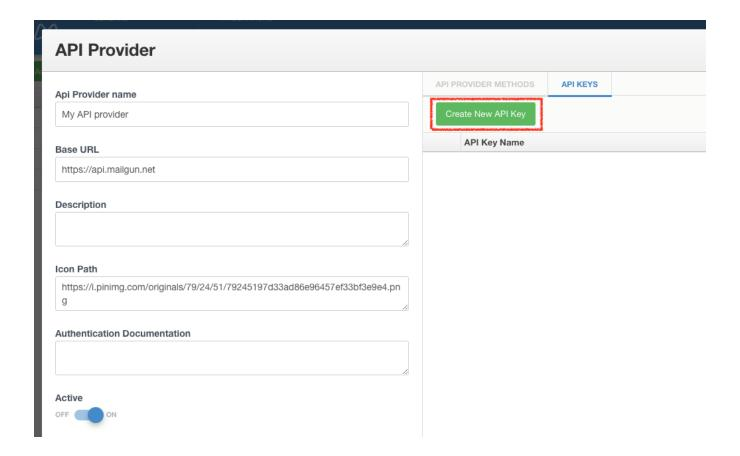
Select API provider, which would store API Keys (RED MARK)



In the window opened navigate to API keys tab (RED MARK)


API Provider	
Api Provider name	API PROVIDER METHODS API KEYS
My API provider	Create New API Key
Base URL	API Key Name
https://api.mailgun.net	
Description	
Icon Path	
https://i.pinimg.com/originals/79/24/51/79245197d33ad86e96457ef33bf3e9e4.pn	
Authentication Documentation	
Active	
OFF ON	

Click Create new API Key (RED MARK)



Fill in the following fields (RED MARK):

- Api Key Name enter the name of the API Key;
 Method select on of the authentication methods available (Basic, Digest, SAML, WS-Federation, OAuth, OpenID Connect)
- **Key1** primary key
- Key2 secondary key
- Key3 3d key
 AuthUrl URL address to send authentication data



Click Save API Key (RED MARK)

